

Investor Presentation

June 2024

Disclaimer



By attending the meeting where this presentation is made, or by reading the presentation slides, you agree to be bound by the following limitations:

The information in this document has been prepared by Digi Communications N.V., (the "Company" or "DIGI") and solely for use during the presentation.

This presentation has been made to you solely for your information and background, the information contained herein may be incomplete or condensed and such information is subject to update, completion, revision and amendment and may change materially. No person is under any obligation to update or keep current the information contained in the presentation and these materials, and any opinions expressed in relation thereto, are subject to change without notice.

The industry, market and competitive position data contained in this presentation come from third party industry publications, studies and surveys believed to be reliable. However, there is no guarantee of the accuracy or completeness of such data.

This presentation does not purport to be comprehensive or to contain all of the information that an investor may require for a full analysis of the matters referred to herein. No representation or warranty (whether express or implied) is given in respect of any information in this presentation or that this presentation is suitable for the recipient's purposes. Any recipient hereof should seek its own legal, accounting and other relevant professional advice. Any liability, including in respect of direct, indirect or consequential loss or damage, of the Company (or any of its affiliates or controlling persons) relating to the information contained within this presentation is expressly excluded.

This presentation includes statements, estimates, opinions and projections with respect to anticipated future performance of the Company. Such forward-looking statements reflect current expectations based on the current business plan and various other assumptions and involve significant risks and uncertainties and should not be read as guarantees of future performance or results and will not necessarily be accurate indications of whether or not such results will be achieved. Such forward-looking statements only speak as at the date of this presentation and the Company is not under any obligation to update or revise such forward-looking statements to reflect new events or circumstances.

This presentation contains references to certain non-IFRS financial measures and operating measures. These supplemental measures should not be viewed in isolation or as alternatives to measures of the Company's financial condition, results of operations or cash flows as presented in accordance with IFRS in its consolidated financial statements. The non-IFRS financial and operating measures used by the Company may differ from, and not be comparable to, similarly titled measures used by other companies.

The delivery of this presentation does not imply that the information herein is correct as at any time subsequent to the date hereof and the Company has no obligation whatsoever to update any of the information or the conclusions contained herein or to correct any inaccuracies which may become apparent subsequent to the date hereof.

This presentation does not constitute or form part of, and should not be construed as, an offer to sell or issue, or the solicitation of an offer to purchase, subscribe to or acquire, securities, or an inducement to enter into investment activity in the United States or in any other jurisdiction in which such offer, solicitation, inducement or sale would be unlawful. No part of this presentation, nor the fact of its distribution, should form the basis of, or be relied on in connection with, any contract or commitment or investment decision whatsoever.

This disclaimer and the requirement for strict confidentiality shall apply without prejudice to any other confidentiality obligations to which you are subject.

Table of Contents

1. Who we are

- 2. Why invest in DIGI
- 3. Development vectors
- 4. Historical financial data
- 5. Q1 2024 financials
- 6. Investor Relations contact





Who we are

At Digi Communications, our goal is to harness **Cuttingedge technology** to provide superior communication services to a large customer base at the most affordable prices



Our services

Pay TV (DTH & Cable TV)



Fixed telephony



Mobile telephony



Broadband (fixed and mobile)

Data communications

Media content

Media holdings

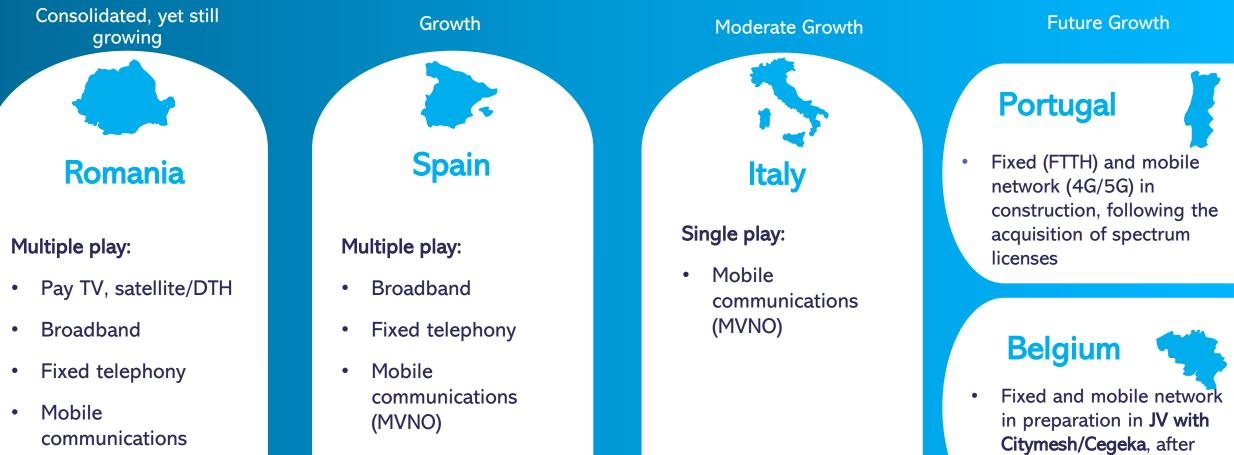
DIGI was the first Romanian electronic communications company to offer convergent services and transmedia content, by bundling phone, internet and TV together. The TV channels launched in July 2009, while in May 2015, the Radio stations were added to the line-up.



Benefits of Media Holdings:

- Stickiness: Media offerings play a vital role in enhancing customer stickiness. By providing engaging and relevant content, the Group encourages customers to remain connected to the DIGI ecosystem.
- Entertainment: DIGI's diverse content portfolio ensures that customers find something to suit their preferences.
- Information: Informative programming keep customers well-informed about current events and trends.
- Brand Loyalty: Media holding contributes to the recognition and loyalty associated with the "DIGI" brand.





acquisition of spectrum licenses

DIGI in numbers



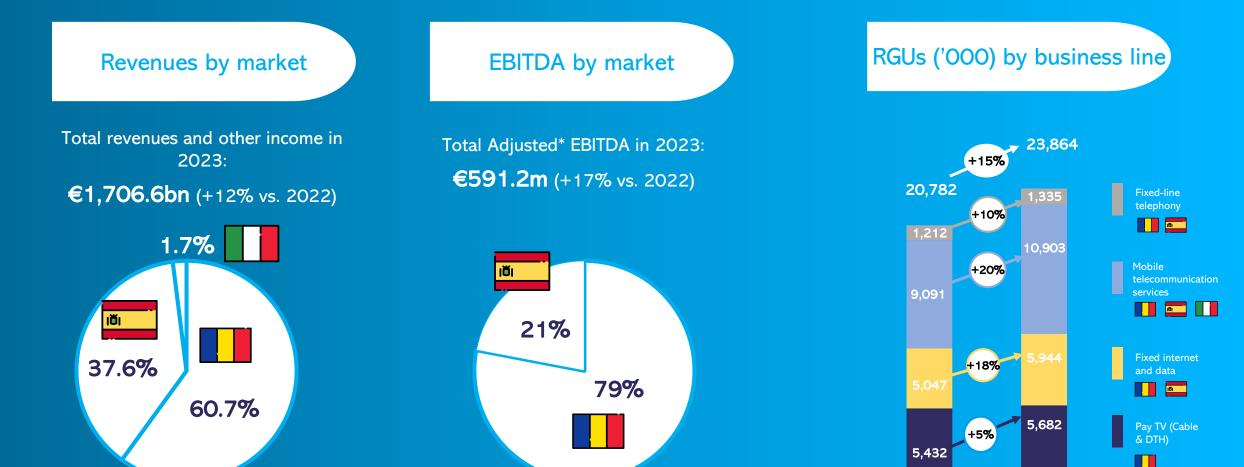
5 growth markets: Romania, Spain, Italy, Portugal & Belgium 18m+ homes covered by DIGI's fiber network in core markets*



€4bn CAPEX between 2007-Q1 2024

22K+ employees in 4 key markets*

Key financial data



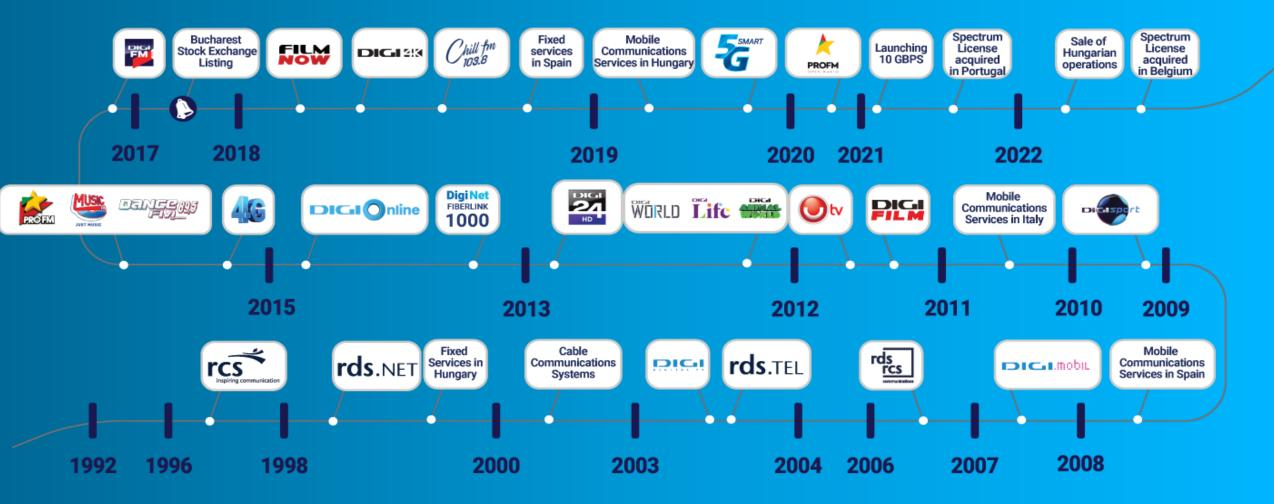
*Adjusted for the effect of non-recurring and one-off items.

2022

2023

10

Our evolution



Note: On January 3, 2022 the Group successfully closed the sale of Digi Hungary and its subsidiaries to 4iG Plc ("the Hungarian operations") for a total consideration of €625 million.

Board of Directors

Digi Communications applies a one-tier board structure comprising of two Executive Directors and five Non-executive Directors, of which two are considered to be independent. The Board of Directors was appointed on April 20th, 2020, and it consists of the following members:

Zoltán TESZÁRI President and Non-executive Director

Marius VARZARU Vice-president and Non-executive Director

Serghei BULGAC Chief Executive Officer and Executive Director Valentin POPOVICIU Executive Director

Emil JUGARU Non-executive Director

Bogdan CIOBOTARU Independent Non-executive Director

Piotr RYMASZEWSKI Independent Non-executive Director

The Board of Directors has established two board committees: the Audit Committee and the Remuneration Committee.

Awards and recognition



#1

European Major Telecom Player Award at **Capital Magazine**, Elite Companies Gala 2023

Top Company in Bucharest, awarded by Bucharest Chamber of Commerce and Industry, Top companies in Bucharest Gala 2023 Most Valuable Romanian Brand, according to Brand Finance 2024 Ranking

#4



Top Employer in Romania

in 2023 according to

Undelucram.ro

#17

Top Company according

to Capital Magazine Top

300 Companies in

Romania, 2023

#39

Top 100 Most Valuable Companies in Romania by Ziarul Financiar, 2023



Spain's fastest fibre-optic network according **Ookla**, **Speedtest 2022 & 2023 Awards Gala**

Award for excellence for efforts to expand international presence, awarded in 2023 by Ziarul Bursa publication Special award for operator with the most extensive mobile voice coverage in Romania, by Bucharest Chamber of Commerce and Industry, Top companies in Bucharest Gala 2023 Medical Campaign of the Year Award for "We have the same blood" campaign by Digi24

Award for developing the most extensive communications network at the Romanian Entrepreneurship Gala





Why invest in DIGI

DIGI on BVB

Digi Communications share capital consists of Class A and Class B shares. Class B shares are listed on the Bucharest Stock Exchange (BVB) as of May 16th, 2017. The Company's shares (BVB: **DIGI**) are included in the main reference indices of BVB, including the BET index, which includes 20 most tradeable Romanian public companies. DIGI is the only telecommunications company included in the index and the largest entrepreneurial company listed on BVB.

Shareholding structure as of 31.12.2023:

	CLASS A SHARES	NUMBER OF VOTING RIGHTS	CLASS B SHARES	NUMBER OF VOTING RIGHTS
	Unlisted		Listed on the Bucharest Stock Exchange (BVB)	
RCS Management S.A.	57,866,545	578,665,450	-	-
Mr. Zoltan Teszari	2,280,122	22,801,220	-	-
Other	-	-	35,068,446	35,068,446
Treasury shares	4,409,361	-	375,526	-
Total	64,556,028	601,466,670	35,443,972	35,068,446

Listing venue:



Research coverage: **BARCLAYS BT Capital Partners**[®] Investment Banking & Capital Markets CONCORDE ERSTE 🖨 Bank Bank Pekao A Raiffeisen Bank International Member of RBI Group SWISS CAPITAL

 $WO_{C O M} OD_{A N Y}$

Bonds

Romanian subsidiary of Digi Communications, Digi Romania, issued in 2020 notes totalling €850 million.

Particularly in the current context, the financial cost of the notes is extremely attractive therefore confirming the right strategy of the Group to access financing in 2020.



Face value: **€450 million** Coupon rate: **2.5%** Maturity: 05.02.2025 Venue: **Euronext Dublin**

Face value: €400 million Coupon rate: 3.25% Maturity: 05.02.2028 Venue: Euronext Dublin

Key investment highlights







State of the art telecom networks

- More than 9.1 mn homes passed in Romania, of which more than 99% are fiber networks, resulting in faster and more cost-effective service compared to traditional networks.
- Ongoing development and rollout of fixed fiber network in Spain with a focus on expansion in rural areas.

Robust RGU growth across all business lines

- Prioritizing organic growth through network expansion and increasing penetration of various services, from Pay TV to mobile.
- Potential of expanding RGU through strategic acquisitions.

Strong mobile infrastructure and coverage

- Currently cover 99.5% of Romania's population with mobile telecom services.
- Holding licenses across all technologies (2G-5G) with a proactive approach to potentially acquiring more frequency blocks.

Focused geographical expansion

- Primary focus on the Romanian and Spanish markets, leveraging advanced networks for service delivery.
- Plans to enter Portuguese and Belgian markets.



Proven growth driven by robust CAPEX

- Solid performance in Romania, which bolsters expansion in core market Spain and potential markets.
- Commitment to shareholder value with a dividend growth at a CAGR of 24% from 2017-2023, with approx. 2% yield for 2023.
- Significant CAPEX geared towards harnessing growth opportunities.

materiality matrix

impact negativ (15)

impact pozitiv

8

14

6

16 5

13

15

19

10

ESG

material topics:

- Climate change **Energy consumption** 2. 12. Materials and waste 13. Occupational health and 3. **Biodiversity** safety 4. Business ethics and 14. Digital inclusion and 5. responsibility access to services Impact on the local 15. Content policy 6. Supply chain economy Internet governance management and digital freedom 17. Circular economy Technological 18. 8. Engaging with local innovation 19. Quality of services communities 10. Data and network security
 - Personal data privacy
 - Fair working environment

 - Stakeholder engagement



Development vectors

From its origins as a Romanian entrepreneurial venture, DIGI has evolved into a **pivotal European operator** in infrastructure and electronic communications, now present in five major markets.

Our **growth strategy** focuses on asserting leadership in core regions – Romania & Spain – and expanding our footprint in promising European territories – Portugal, Belgium – always delivering top quality services at affordable prices.



4-pillar strategy

Superior infrastructure

- Leverage advanced **fiber** network
- Top coverage with **4G** mobile network with **5G** in active deployment
- Maximise advantage in speed and reliability
- Expand coverage of mobile networks

Service excellence

- Drive disruption by ensuring competitive and **affordable** pricing.
- Deliver high-quality service with premium content to drive **stickiness**





Accelerated growth

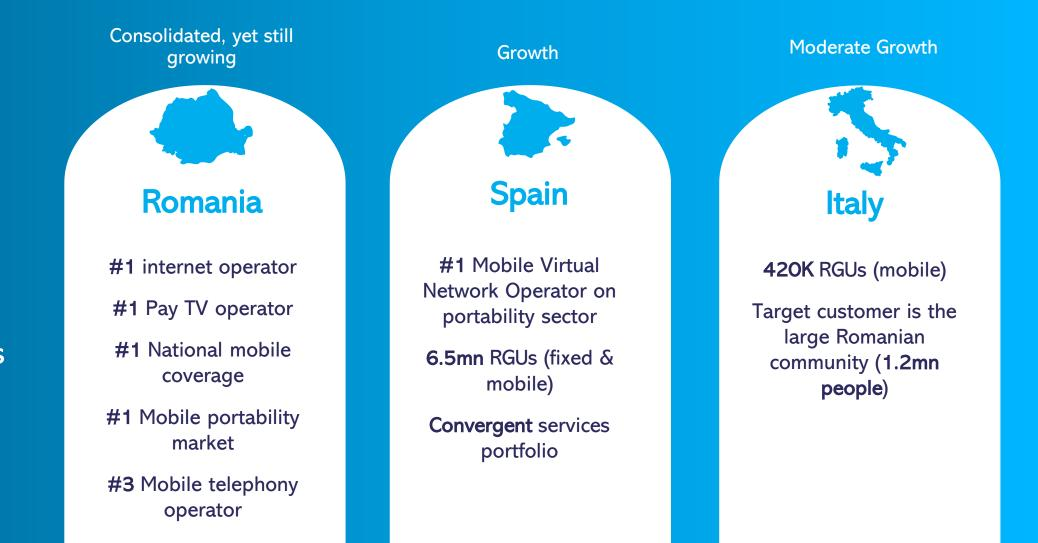
- Explore acquisition and expansion based on market opportunities
- Cross-sell fixed/mobile services to maximize customer value
- Drive penetration to reach untapped consumer segments

Market presence

- Focus on leadership in core markets: Romania & Spain
- Actively build presence in existing and potential growth markets
- Achieve economies of scale through operational efficiency



All data as of 31 December 2023.



Top European telecom operator

23.9mn RGUs

€1.7bn consolidated revenues

Romania: DIGI as a market leader

Key financial data¹

Revenue: €260.3m Adj. EBITDA² margin: 47.6% (+4.0pp YoY)

Competition

Reported by ANCOM as at 31.12.2023

Market share ³	DIGI	vodafone	orange [®]	·Ŧ·
PayTV	72.7%	10.0%	13.9%	-
Broadband	70.0%	11.0%	17.3%	-
Fixed-line telephony	54.1%	14.7%	31.0%	-
Mobile telephony	24.2%	28.4%	35.0%	12.3%
Multiple play	\bigcirc		\bigcirc	×

DIGI

Q1'24 RGU evolution

% represents change in Romanian RGUs between 31.12.2023 and 31.03.2024, according to Company data


PayTV	+0.6%	+36k RGUs
Broadband	+1.6%	+75k RGUs
Fixed-line telephony	-1.2%	-11k RGUs
Mobile telephony	+3.5%	+203k RGUs

Key highlights

- #1 CATV operator with 72.7% market share
- #1 internet operator with 70% market share
- Performance of DIGI's fixed internet network places Romania in the global ranking speed for years
- #1 national mobile coverage, covering 98.8% of the total Romanian population
- #3 mobile telephony operator with ~24% of the mobile internet active connections
- #1 mobile portability leader 867k numbers ported in 2023 alone.

¹ All data as of 31.12.2023 unless stated otherwise. **23** ² On a post-IFRS 16 basis, as % of revenue, incl. intersegment eliminations.

Romania: DIGI as a market leader



Key highlights

Fiber infrastructure:

- 100% owned nationwide network
- Nationwide last-mile 1Gbps connection with multiple 100Gbps capacities and multiple redundancies
- ~<u>9.1 million homes passed</u>, covering all major cities and certain rural areas (95% dwellings covered)
- ><u>99.9% FTTB/FTTH</u> coverage based on GPON or comparable technology

Mobile infrastructure:

- Mobile coverage in a continuous expansion
- The largest voice coverage in constant growth
- Increasing throughput, currently at 15-20 Mbps
- The highest 4G availability and the best consistent performance of the network
- Launched VoLTE & VoWIFI as one of the first at European level 24

Spain: DIGI as an important player

Key financial data¹

Revenue: €177m Adj. EBITDA² margin: 22.3% (+3.4pp YoY)

7m RGUs

Fixed telephony Fixed internet 22% 71% Mobile

Septem and fi service August service Indirect

Key highlights

- September 2018: Launch of FTTH fixed broadband and fixed telephony; currently provides these services in 50 regions
- August 2021: Launch of 10 Gbps fixed broadband service
- Indirect access on Telefonica FTTH GPON network based on the NEBA regulation
- December 2023: Acquisition of spectrum licenses from MasMovil Group, securing option agreement with Orange granting potential for future national roaming service agreements
- +9 million homes passed with own FTTH network
- Leader XGSPON in Spain, present in 35 provinces
- OOKLA award for two years in a row for the fastest internet in Spain

¹ All data as of 31.03.2024 unless stated otherwise.
 ² On a post-IFRS 16 basis, as % revenue, incl. intersegment eliminations.

Italy: DIGI as a niched player

Key financial data¹


435k RGUs

Revenue: €7.6m



Key highlights

- Utilize Vodafone's mobile telecommunications network under the Italian MVNO Agreement
- Primarily target the extensive local Romanian community in Italy



Portugal, Belgium: potential growth for DIGI

Portugal

- Acquisition of mobile spectrum at 2021 5G auction
- Long-term strategic partnership with Cellnex
- Preparation for the launch of commercial services in second part of 2024



Belgium

- Secured mobile spectrum in 2022 5G auction in collaboration with Citymesh Mobile (Cegeka Group)
- Agreement concluded in August 2023 with Proximus of wholesale agreements, acquiring national roaming services for a fixed initial term of 5 years
- Under agreement with Proximus, 400 mobile sites (physical infrastructure) are expected to be bought in the next 4 years
- Goal to provide full suite of mobile services on the Belgian market



Historical financial data

Financial KPIs evolution

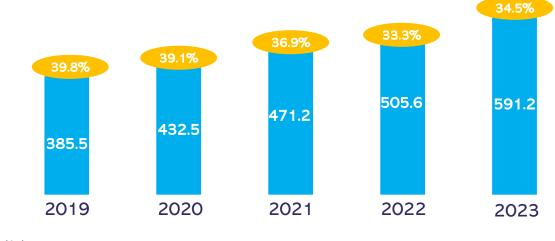
Revenues by market*



*Excluding the results of the Hungarian operations, of which sale was successfully closed on January 3rd, 2022.

Adjusted EBITDA evolution*

Adjusted EBITDA is defined as EBITDA (consolidated operating profit or loss plus charges for depreciation, amortisation and impairment of assets) adjusted for the effect of non-recurring and one-off items.



(€m), margin (%)

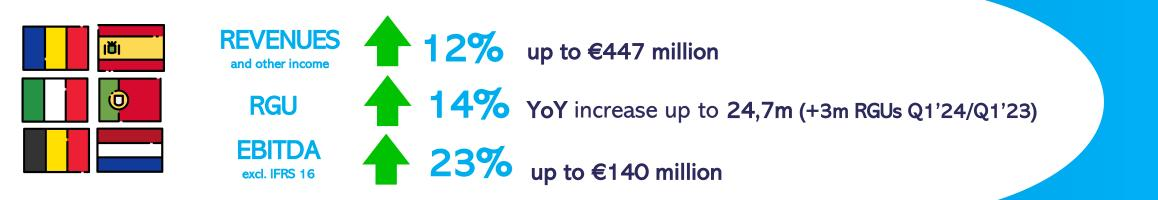
RGUs* evolution





Q1 2024 financials

Q1 2024 Results overview





Mobile: 6.0m RGU (+16% YoY) Pay TV: 5.7m RGU (+4% YoY) Broadband: 4.6m RGU (+8% YoY)







Mobile: 5.0m RGU (+24% YoY) Broadband: 1.5m RGU (+57% YoY) Fixed telephony: 496k RGU (+55% YoY)

Continued strategy execution in 2024



Sustained RGU growth across core markets

- Sustained market share growth in Romania and Spain.
- Continued strong momentum in the mobile growth: Romania RGU's +9% and Spain RGU's +32%.

Continued network expansion

- Romania: expanding the mobile network; rolling out equipment to service the new frequencies and increase in the 5G footprint.
- **Spain**: continued development of fixed infrastructure.
- **Portugal**: mobile and fixed infrastructures development.



- On-track with preparation for the launch of commercial services in 2024 in **Portugal**.
- Continue the development of the partnerships and the infrastructure build to sustain the 2024 launch of commercial services in Belgium.

Key developments in 2024 YTD



Spain: sale of FTTH network in 12 provinces

- On 4 April 2024, Digi Spain, entered into an asset sale and purchase agreement for the sale of its FTTH network in 12 provinces across Spain. The agreement was finalized with Sota Investments Spain OpCo, S.L.U., which is controlled by a consortium including Macquarie Capital, abrdn, and Arjun Infrastructure Partners, for a total consideration of up to EUR 750,000,000.
- The network currently reaches approximately 4,250,000 homes, with plans to expand to a total of 6,000,000 homes over the next 3 years. The strategic sale is structured to enhance the company's liquidity and invest further in network expansion and improvement. The completion of this transaction is contingent on FDI clearance and economic concentration merger control.

Spain: New financing agreements signed

 The Group has secured additional financing signing: two export credit facilities amounting to EUR 117,2 million, for financing the development of the telecommunication networks in Romania and Portugal; and a bridge facility amounting to EUR 50 million for financing the working capital needs in Spain.

Key developments in 2024 YTD

Romania: New financing agreement signed

 Digi Romania, as borrower, and Citibank Europe Plc., as lender, completed on 14 May 2024 the signing of two export credit facility agreements in the total amount of EUR 117,158,657.37 intended to finance the acquisition of goods and services for the development of the telecommunications networks in Romania and Portugal.

IŬI

Spain: New financing agreement signed

• Digi Spain Telecom, as borrower, and Banco Santander S.A., as lender, have concluded on 13 May 2024 an uncommitted bridge facility agreement in amount of EUR 50,000,000 to be used with the purpose of financing working capital.

Romania: New agreement

 On May 27, 2024, Digi Romania entered into an agreement in principle on the main terms and conditions for the indirect acquisition together with Clever Media Group (minority), of a 99.9999994% stake in the share capital of Telekom Romania Mobile Communications from Hellenic Telecommunications Organization. The closing of the Transaction is conditional upon several aspects, including the completion of the due diligence analysis, obtaining the necessary approvals from the competent authorities and the completion and signing of the Transaction documentation. According to the agreement if the Transaction is completed, Telekom Romania Mobile will remain in the market as an independent telecommunications operator.

Q1 2024 Market highlights

'm€ March 31, 2024	Romania	ıöı Spain	Italy and Group operations ²	Total ⁴
Revenues and other income ³	€262.1	€177.5	€7.6	€446.7
Adjusted EBITDA ¹ excluding IFRS 16	€108.3	€34.4	€(2.8)	€140.0
RGUs ('000)	# 17,266	# 7,027	# 435	# 24,728

Source: Company data

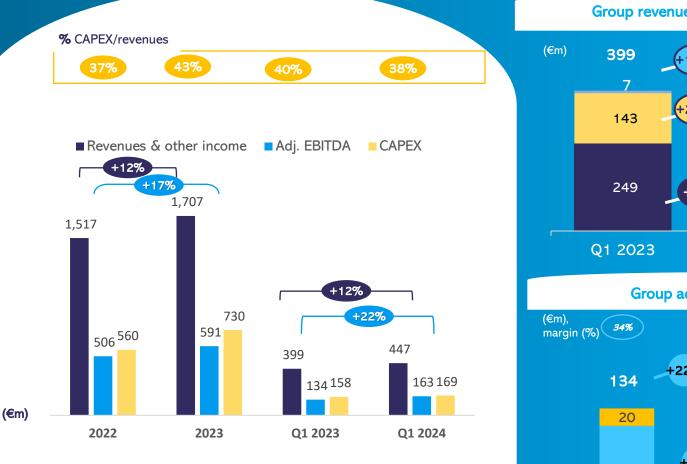
¹Adjusted EBITDA excluding IFRS 16 is computed as Adjusted EBITDA decreased by the rental expense recognized in line with IFRS as in effect at 31 December 2018.

²In this Report, unless otherwise stated, as part of our "Other" segment we only present the results of our Italian operations, for revenue, and the results of our Italian, Dutch and Portuguese operations for operating expenses.

³ Revenues per country include intersegment revenues in total amount of €0.5 million for Q1 2024.

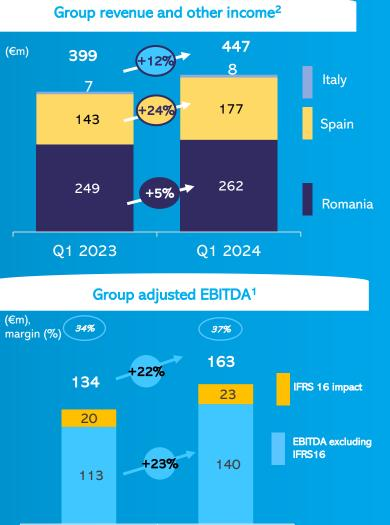
⁴ Total Group revenues excluding intersegment revenues.

Q1 2024 Financial highlights



Source: Company data

¹Adjusted EBITDA is defined as EBITDA adjusted for the effect of extraordinary or one-off/non-recurring items. ² Revenues per country include intersegment revenues in total amount of €0.5million for Q1 2024..



01 2024

01 2023

• Revenues and other income up 12% based on strong customer growth in Spain and Romania.

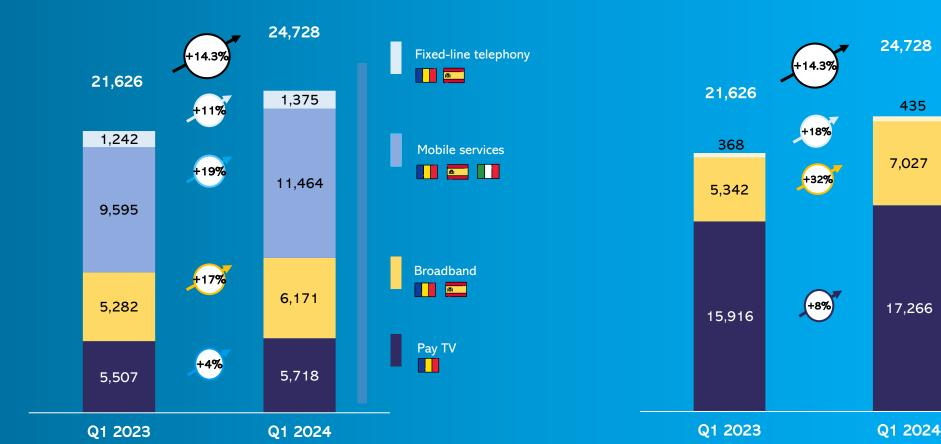
While the revenues in Spain grew by a whopping 24% and in Romania grew by more than 6%

- EBITDA before IFRS 16 increased by 23% YoY amid certain inflationary pressures and cost associated to expansion to new territories (Adjusted EBITDA increased by 22%).
- CAPEX amounting to EUR 169 million, increase of 7% mainly resulted from the Portugal and Spain's boost in network construction.

Q1 2024 RGU growth

RGUs ('000) per business line

RGUs ('000) per market



38

Italy

Spain

Romania

Q1 2024 Financial profile

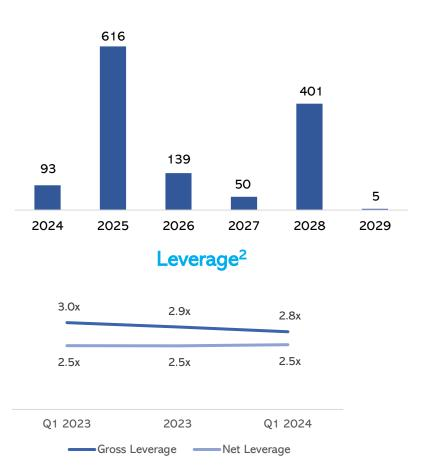
Financial liabilities as of March 31, 2024¹

Facility	Amount	
	(Mil €)	
Senior Secured Notes	850.0	
2021 Senior Facility (term Ioan & revolver)	333.3	
Export Credit Arrangements	94.0	
Financial leases	46.4	
Other long-term debt	85.0	
Other short-term debt	105.0	
Total gross debt	1,513.8	
Cash on BS	164.7	
Total net debt	1,349.1	

¹ Indebtedness as per Notes requirements. As per the Notes Covenants, debt is presented under IFRS available at the signing date, therefore excludes IFRS 16 implications.

² The Net Leverage and Gross Leverage are computed using EBITDA as per the Notes Covenants, under IFRS excluding IFRS 16 implications. Covenant's computation for the Net Leverage from the Senior Secured Notes uses EBITDA adjusted as per Indenture requirements, which is different from the Adjusted EBITDA in this presentation.

Maturity profile long-term loans & notes (mil €)



2024 Prospects

Consolidation in core markets

New markets launch

O



In Romania, target is to continue organic growth by expanding its network infrastructure and increasing service penetration across a range of offerings to strengthen its market presence and meet the evolving needs of consumers. Concluding partnerships like recent one with SkyShowtime for enhanced customer experience. The strategic acquisition of spectrum licenses and the signing of the option for the national roaming agreement with Orange allows Digi to have significant options to support the ongoing expansion on the Spanish mobile market.

5G launch in February 2024 boosts Digi Spain's offerings with high-speed, affordable connectivity. Digi's strategic entry into Portugal and Belgium with planned commercial service launches in 2024 represents a significant move to tap into new markets, aiming to establish a strong foothold and diversify its geographic and service portfolio.

Contact

DG

Investor Relations Department

investor.relations@digi-communications.ro www.digi-communications.ro